



### **Product Brief**

### TLE926xB

# Mid-Range+ System Basis Chip family supporting CAN Flexible Date-rate (FD) and Partial Networking (PN)

Infineon's highly integrated Mid-Range+ System Basis Chip (SBC) family TLE926xB offers best performance and scalability for various automotive applications. The Mid-Range+ SBCs feature three low-drop voltage regulators with 5V or 3.3V output voltage options for microcontroller, network transceivers, sensors and other peripherals' power supply. As communication interfaces they incorporate one CAN transceiver (including Partial Networking option) Flexible Data-rate performance up to 5 Mbit/s and up to two LIN transceivers complying with the latest automotive standards and OEM requirements. The devices include diagnostic and supervision features for support of ECU functional safety concepts like under-voltage monitoring, window watchdog with reset, fail-safe operating mode, and fail-safe outputs. Four high-side switches are available in order to drive external loads, three wake-inputs and two General Purpose Input-Outputs (GPIOs) allow monitoring of inputs or activation of loads. The Mid-Range+ SBCs can be put into low power modes with full wake capability for very low quiescent current consumption in order to support applications that are connected permanently to the battery. All devices feature an exposed pad VQFN-48 (7mm x 7mm) power package supporting Automatic Optical Inspection (AOI). The entire family is pin-to-pin and software compatible, also to other Infineon SBC families, and is designed to withstand the severe conditions of automotive applications.

### **Key benefits**

- > Reduced system cost through low component count and small PCB footprint
- > Low-drop voltage regulators for on- and off-board supply
- > Wide supply input voltage and temperature range
- > High-performance network transceivers
- > Flexible number of integrated LIN transceivers
- > Very low quiescent current modes
- > Very small package supporting AOI
- > Pin and software compatibility amongst all family members
- > Excellent EMC and ESD performance meeting major car OEM requirements

### **Target applications**

- > Body Control Modules (BCM) and Gateways
- > Heating, ventilation and air conditioning (HVAC)
- > Door, roof, tailgate, trailer and closure modules
- > Passive keyless entry, passive start modules
- > Seat control modules
- > Light control modules
- > Gear shifters and selectors

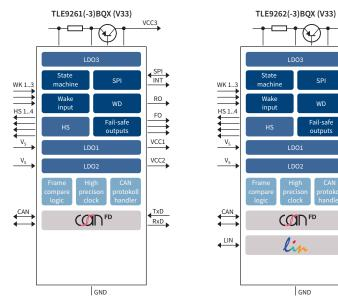
### Key features

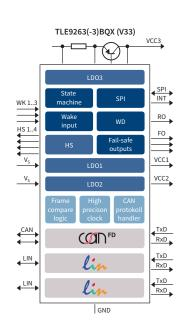
- Integrated low-drop voltage regulator (5 V or 3.3 V up to 250 mA)
- > Integrated low-drop voltage regulator (5 V up to 100mA), protected for off-board usage
- > Voltage regulator (5 V, 3.3 V or 1.8 V) with external PNP transistor, protected for off-board usage or for load-sharing
- > 1 CAN transceiver supporting FD communication up to 5 Mbit/s according ISO 11898-2:2016
- > CAN Partial Networking FD tolerant mode
- > 2 LIN transceivers LIN2.2/J2602
- > 4 high-side outputs 7  $\Omega$  typ.
- > 2 HV GPIOs, 3 HV wake inputs
- ) Interrupt, reset output
- Integrated fail-safe functions: 3 failsafe outputs, watchdog, fail-safe operating modes
- 16-bit SPI for configuration and diagnostics
- > Voltage, current and temperature protection and monitoring

www.infineon.com/sbc

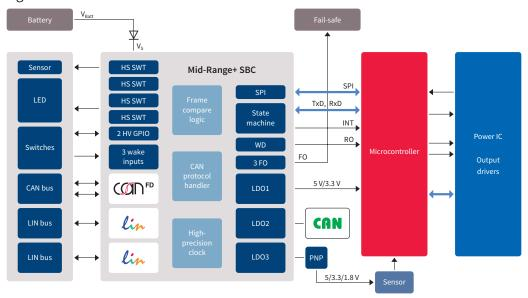
# Mid-Range+ System Basis Chip family supporting CAN Flexible Date-rate (FD) and Partial Networking (PN)

### Family overview





### Application diagram



VCC3

VCC2

TxD RxD

Published by Infineon Technologies AG 81726 Munich, Germany

© 2017 Infineon Technologies AG. All Rights Reserved.

### Please note

THIS DOCUMENT IS FOR INFORMATION PURPOSES ONLY AND ANY INFORMATION GIVEN HEREIN SHALL IN NO EVENT BE REGARDED AS A WARRANTY, GUARANTEE OR DESCRIPTION OF ANY FUNCTIONALITY, CONDITIONS AND/OR QUALITY OF OUR PRODUCTS OR ANY SUITABILITY FOR A PARTICULAR PURPOSE. WITH REGARD TO THE TECHNICAL SPECIFICATIONS OF OUR PRODUCTS, WE KINDLY ASK YOU TO REFER TO THE RELEVANT PRODUCT DATA SHEETS PROVIDED BY US. OUR CUSTOMERS AND THEIR TECHNICAL DEPARTMENTS ARE REQUIRED TO EVALUATE THE SUITABILITY OF OUR PRODUCTS FOR THE INTENDED APPLICATION.

WE RESERVE THE RIGHT TO CHANGE THIS DOCUMENT AND/OR THE INFORMATION GIVEN HEREIN AT ANY TIME.

### Additional information

For further information on technologies, our products, the application of our products, delivery terms and conditions and/or prices, please contact your nearest Infineon Technologies office (www.infineon.com).

### Warnings

Due to technical requirements, our products may contain dangerous substances. For information on the types in question, please contact your nearest Infineon Technologies office.

Except as otherwise explicitly approved by us in a written document signed by authorized representatives of Infineon Technologies, our products may not be used in any life-endangering applications, including but not limited to medical, nuclear, military, life-critical or any other applications where a failure of the product or any consequences of the use thereof can result in personal injury.