



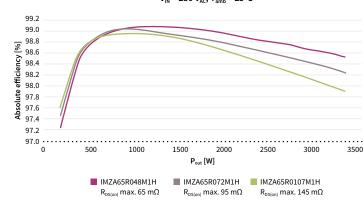
Product brief

CoolSiC™ MOSFETs 650 V

Delivering reliable and cost effective top performance

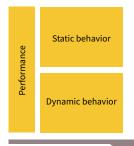
The CoolSiC™ MOSFETs 650 V are built on a state-of-the-art trench semiconductor process, optimized for the lowest losses in the application and the highest reliability in operation without any compromise. Infineon's CoolSiC™ MOSFET technology leverages the strong SiC material properties of silicon carbide, adding unique features which increase the device performance, robustness and ease of use. This enables engineers to easily design systems, which are more efficient, compact, reliable and cost effective.

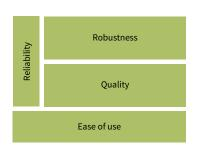
Efficiency for CoolSiCTM MOSFETs 650 V in a 3.3 kW CCM totem pole PFC topology V_{IN} = 230 V_{AC} ; T_{amb} = 25°C



The CoolSiC™ MOSFET 650 V enables top efficiency topologies like the totem pole PFC, reaching 99%+ efficiency.

Leveraging SiC's material properties







The CoolSiC™

MOSFETs 650 V

leverage the silicon
carbide material
properties into a
balanced and
full-rounded
product, combining
high performance
with reliability and
ease of use.

Key features

-) Low capacitances
- Optimized switching behavior at higher currents
- Commutation-robust fast-body diode with low reverse-recovery charge (Q_{rr})
- > Superior gate-oxide reliability
- > Excellent thermal behavior
- Increased avalanche capability
- > Works with standard drivers

Key benefits

- High performance, high reliability and ease of use
- > Allows high system efficiency
- > Reduces system cost and complexity
- > Enables small system size
- Works in topologies with continuous hard commutation
- > Fit for high temperature and harsh operations
- > Enables bidirectional topologies















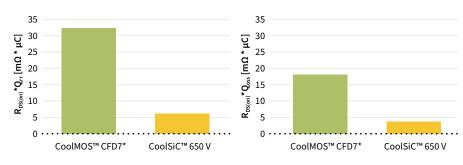


CoolSiC™ MOSFETs 650 V

Delivering reliable and cost effective top performance

The physical characteristics of silicon carbide, from wide bandgap through electron mobility to thermal conductivity, provide the basis to engineer high performance semiconductor products and solutions. Infineon's CoolSiC™ MOSFETs 650 V maximize the advantages of silicon carbide, offering outstanding performance while meeting contemporary power electronics design requirements, such as reliability and ease of use. As per performance, the CoolSiC™ MOSFETs 650 V show low R_{DS(on)} dependency on temperature and low reduce switching losses. Superior gate-oxide reliability, excellent thermal behavior, advanced avalanche ruggedness and short circuit capabilities contribute to the robustness of the device. Additional unique features like, 0 V turn-off V_{GS}, wide V_{GS} range, and the use of silicon MOSFET drivers and driving schemas make CoolSiC™ MOSFETs 650 V easy to integrate and use.

Robustness for continuous hard commutation topologies



^{*} Best CoolMOS™ SJ MOSFET reference in the market

The CoolSiC MOSFETs 650 V boast a low level of Q_{rr} , roughly 80% less of the best CoolMOSTM SJ MOSFET reference in the market, the CoolMOSTM CFD7. This ensures the robustness of the body diode, making the CoolSiCTM MOSFETs suitable for topologies with continuous hard commutation, such as the high-efficiency totem pole PFC, a topology that enables efficiency beyond 99%.

The CoolSiC™ MOSFETs 650 V enable simpler systems at lower cost, with small magnetics/heat sinks, compact system size, fewer components, meeting demanding efficiency and power density targets.

Product portfolio

| TO-247-4 | TO-247-3 | $R_{DS(on)}$ typ. $[m\Omega]$ | $R_{DS(on)}$ max. [m Ω] |
|---------------|--------------|-------------------------------|---------------------------------|
| IMZA65R027M1H | IMW65R027M1H | 27 | 34 |
| IMZA65R048M1H | IMW65R048M1H | 48 | 64 |
| IMZA65R072M1H | IMW65R072M1H | 72 | 94 |
| IMZA65R107M1H | IMW65R107M1H | 107 | 142 |

Published by Infineon Technologies Austria AG 9500 Villach, Austria

© 2020 Infineon Technologies AG. All Rights Reserved.

Please note

THIS DOCUMENT IS FOR INFORMATION PURPOSES ONLY AND ANY INFORMATION GIVEN HEREIN SHALL IN NO EVENT BE REGARDED AS A WARRANTY, GUARANTEE OR DESCRIPTION OF ANY FUNCTIONALITY, CONDITIONS AND/OR QUALITY OF OUR PRODUCTS OR ANY SUITABILITY FOR A PARTICULAR PURPOSE. WITH REGARD TO THE TECHNICAL SPECIFICATIONS OF OUR PRODUCTS, WE KINDLY ASK YOU TO REFER TO THE RELEVANT PRODUCT DATA SHEETS PROVIDED BY US. OUR CUSTOMERS AND THEIR TECHNICAL DEPARTMENTS ARE REQUIRED TO EVALUATE THE SUITABILITY OF OUR PRODUCTS FOR THE INTENDED APPLICATION.

WE RESERVE THE RIGHT TO CHANGE THIS DOCUMENT AND/OR THE INFORMATION GIVEN HEREIN AT ANY TIME.

Additional information

For further information on technologies, our products, the application of our products, delivery terms and conditions and/or prices, please contact your nearest Infineon Technologies office (www.infineon.com).

Warnings

Due to technical requirements, our products may contain dangerous substances. For information on the types in question, please contact your nearest Infineon Technologies office.

Except as otherwise explicitly approved by us in a written document signed by authorized representatives of Infineon Technologies, our products may not be used in any life-endangering applications, including but not limited to medical, nuclear, military, life-critical or any other applications where a failure of the product or any consequences of the use thereof can result in personal injury.